7.62mm (0.3INCH) DUAL DIGIT NUMERIC DIS-PLAY

Part Number: DA03-11CGKWA G

Green

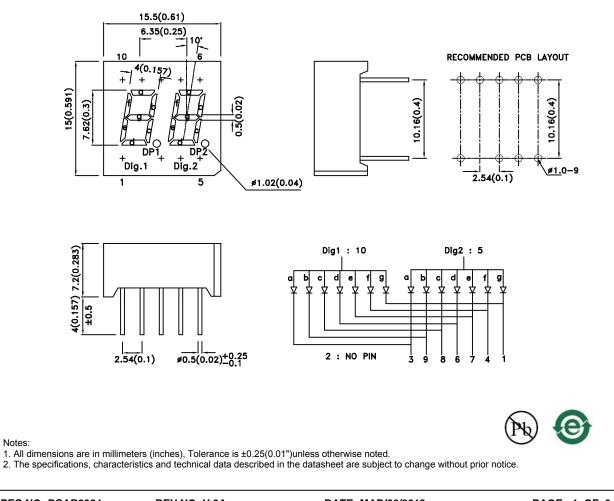
Features

- 0.3 inch digit height.
- Low current operation.
- Excellent character appearance.
- Easy mounting on P.C. boards or sockets.
- Two digit package simplifies alignments & assembly.
- Mechanically rugged.
- Standard : gray face, white segment.
- RoHS compliant.

Description

The Green source color devices are made with AlGaInP on GaAs substrate Light Emitting Diode.

Package Dimensions& Internal Circuit Diagram



REV NO: V.6A CHECKED: Joe Lee DATE: MAR/06/2013 DRAWN: F.Cui PAGE: 1 OF 6 ERP: 1302000001

S	Selection Guide										
	Part No.	Dice	Lens Type	lv (ucd) [1] @ 10mA		Description					
				Min.	Тур.						
	A03-11CGKWA	Green (AlGaInP)	White Diffused	9000	16000	Common Anode					
L	DA03-TICGRIVA		White Diffused	*3600	*6000	Common Anode					

Notes:

Luminous intensity/ luminous Flux: +/-15%.
* Luminous intensity value is traceable to the CIE127-2007 compliant national standards.

Electrical / Optical Characteristics at TA=25°C

Symbol	Parameter	Device	Тур.	Max.	Units	Test Conditions
λpeak	Peak Wavelength	Green	574		nm	I⊧=20mA
λD [1]	Dominant Wavelength	Green	570		nm	I⊧=20mA
Δλ1/2	Spectral Line Half-width	Green	20		nm	I⊧=20mA
С	Capacitance	Green	15		pF	VF=0V;f=1MHz
Vf [2]	Forward Voltage	Green	2.1	2.5	V	I⊧=20mA
IR	Reverse Current	Green		10	uA	VR=5V

Notes:

1.Wavelength: +/-1nm. 2. Forward Voltage: +/-0.1V.

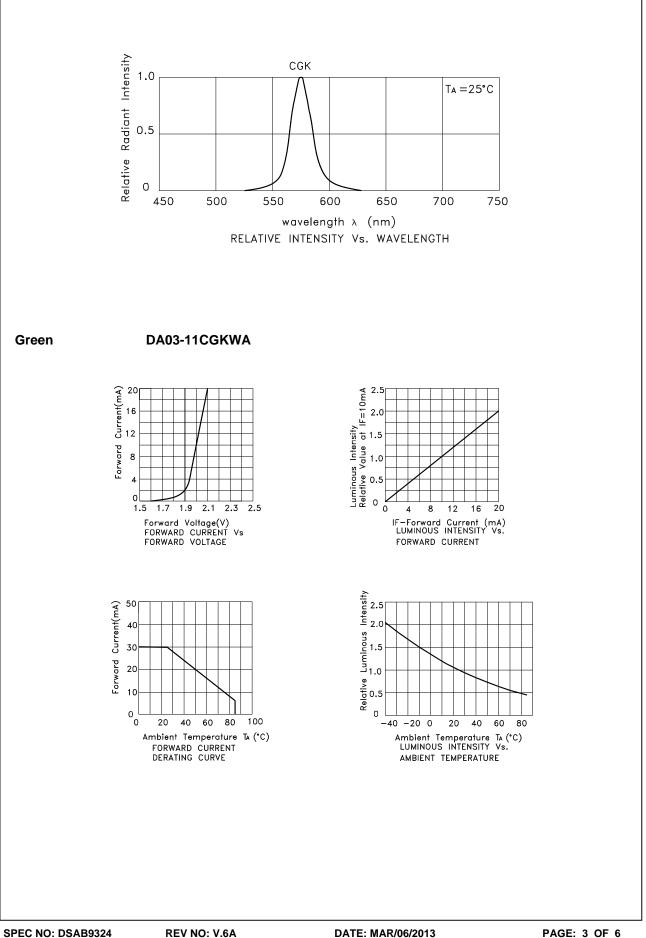
3. Wavelength value is traceable to the CIE127-2007 compliant national standards.

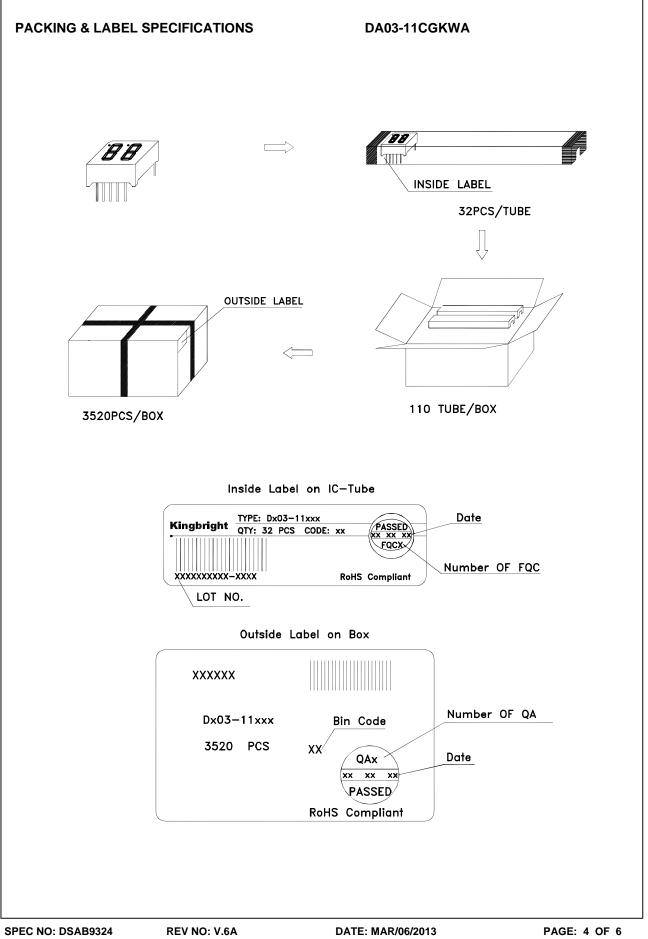
Absolute Maximum Ratings at TA=25°C

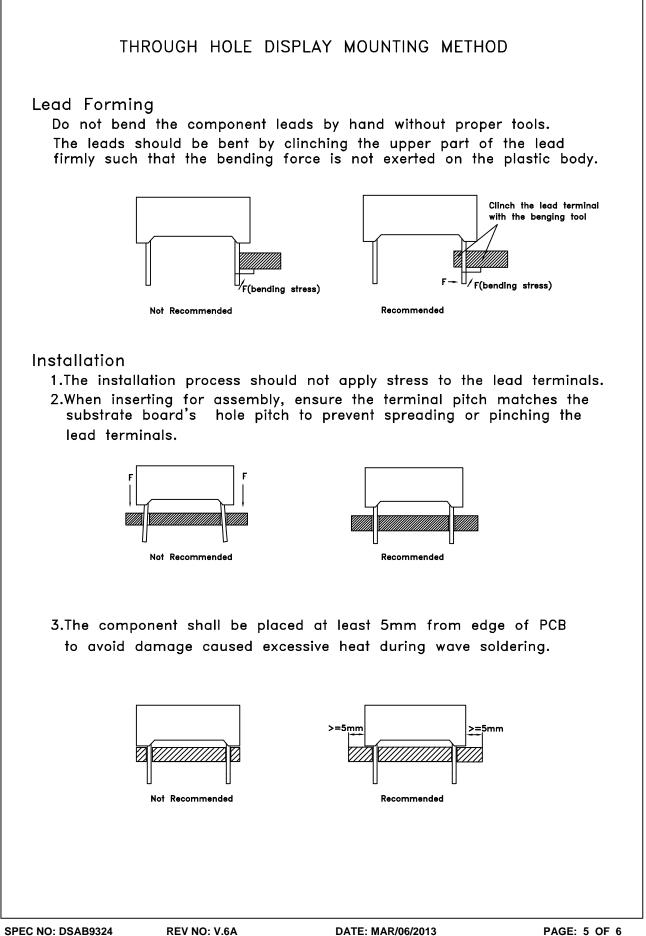
Parameter	Green	Units	
Power dissipation	75	mW	
DC Forward Current	30	mA	
Peak Forward Current [1]	150	mA	
Reverse Voltage	5	V	
Operating / Storage Temperature	-40°C To +85°C		
Lead Solder Temperature[2]	260°C For 3-5 Seconds		

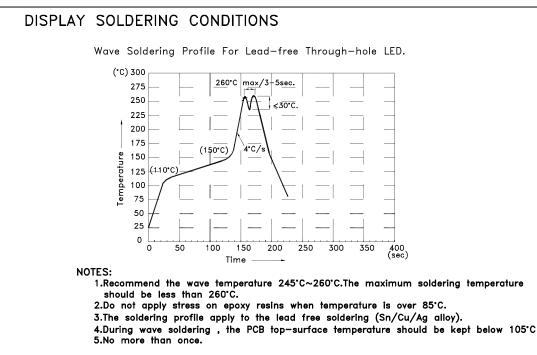
Notes:

1. 1/10 Duty Cycle, 0.1ms Pulse Width.
2. 2mm below package base.









Soldering General Notes:

- 1. Through-hole displays are incompatible with reflow soldering.
- 2. If components will undergo multiple soldering processes, or other processes where the components may be subjected to intense heat, please check with Kingbright for compatibility.

CLEANING

1.Mild "no-clean" fluxes are recommended for use in soldering.

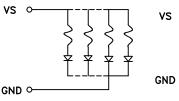
2. If cleaning is required, Kingbright recommends to wash components with water only. Do not use harsh organic solvents for cleaning, because they may damage the plastic parts .And the devices should not be washed for more than one minute.

CIRCUIT DESIGN NOTES

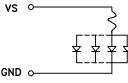
1.Protective current—limiting resistors may be necessary to operate the Displays. 2.LEDs mounted in parallel should each be placed in series with its own

current—limiting resistor.

invalid Set-up



Recommended Set-up



Detailed application notes are listed on our website. <u>http://www.kingbright.com/application_notes</u>

DATE: MAR/06/2013 DRAWN: F.Cui PAGE: 6 OF 6 ERP: 1302000001